

The ES3 Series is a 2-position board-to-cable connector that is ideal for LED lighting devices like LED light bulbs and downlights.

This connector enables direct connection of the converter board and the LED mounting board with a cable.

The pin connector for the LED mounting board is available in embossed reel packaging for SMT automated mounting. It allows reflow solder mounting to the LED mounting board to occur at the same time that other LED chips and SMT electrical parts are mounted.

Features

- Low-profile design (mounting height: 1.65mm) to prevent interference with emission of LED light.
- Insulator for pin connector uses white LCP with superior heat and light resistance ideal for the mounted environment.
- Board-to-cable connection of LED mounting board and converter board allows for greater freedom in the layout of parts.
- Mechanical lock strongly resists vibration and pulling to prevent un-mating and incomplete mating.
- Uses the IL-Z Series socket contact, which has a long sales history.
- cULus Certification: File No. E67741 cNus

General Specifications

- ■No. of Contacts: 2 pos.
- Contact Resistance: 30m Ω max. (initial)
- Dielectric Withstanding Voltage: AC2000Vr.m.s per minute
- ■Mating Cycles: 20 times
- Connector Insertion Force: 15N max.

- ■Rated Current: AC, DC 2A
- ■Rated Voltage: AC, DC 200V
- Insulation Resistance: 10M Ω min. (after test)
- ■Operating Temperature: -40 Deg. C to +105 Deg. C
- ■Applicable Wire: 22AWG to 26AWG

Materials and Finishes

ES3B002WF2

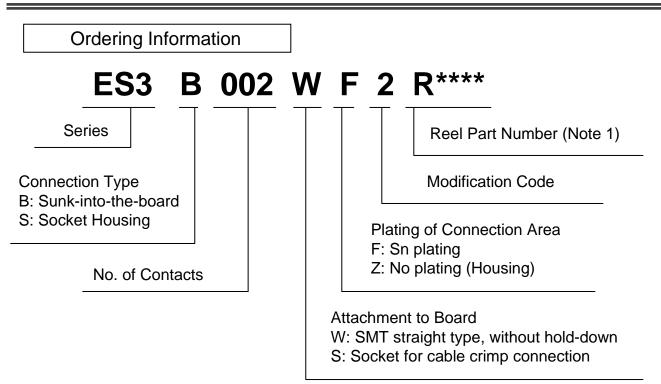
Component	Material and Finish	
Insulator	White LCP	
Contact	Copper alloy / Sn plating	

ES3S002SZA

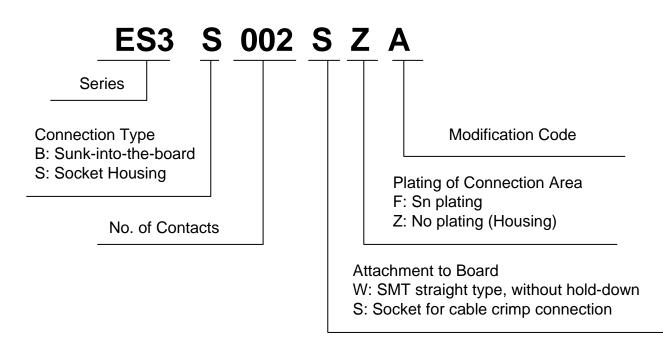
Component	Material and Finish
Socket	66 Nylon

IL-Z-C1-A-7000

Component	Material and Finish
Socket Contact	Phosphor bronze / Sn plating

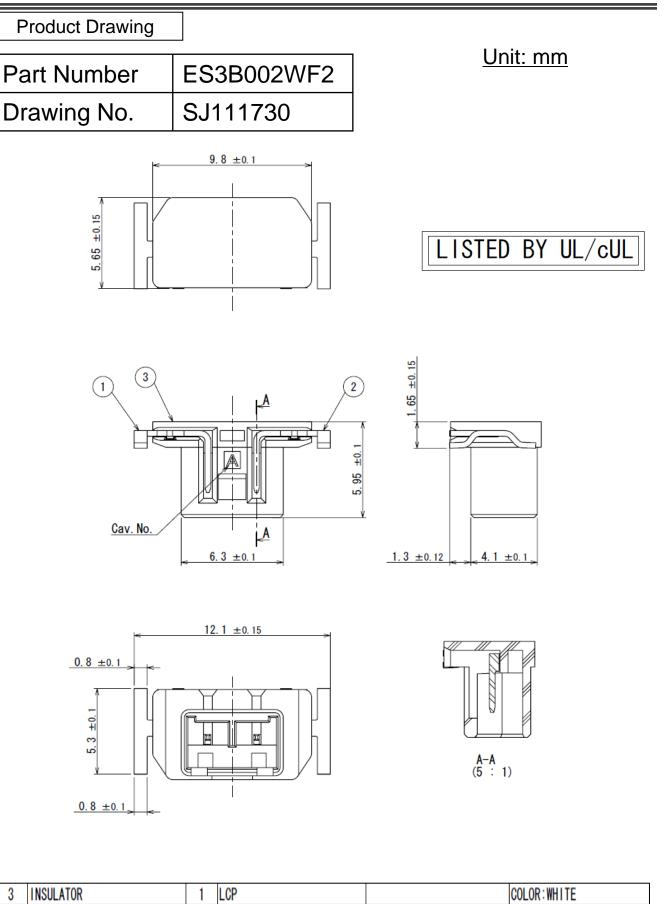


Note1) An embossed tape reel contains 1,000 pieces.



Part Number List

Туре	Part Number	Drawing No.
Pin Connector	ES3B002WF2	SJ111730
Socket Connector	ES3S002SZA	SJ111733
Contact	IL-Z-C1-A-7000	SJ026615



	_
JAE PMK Div. Proprietary. Copyright © 2012, Japan Aviation Electronics Industry, Ltd.	

COPPER ALLOY

COPPER ALLOY

材 料 MATERIAL

1

1

個数 QTY. LEAD-FREE TIN PLATING

LEAD-FREE TIN PLATING

仕 上 FINISH

2

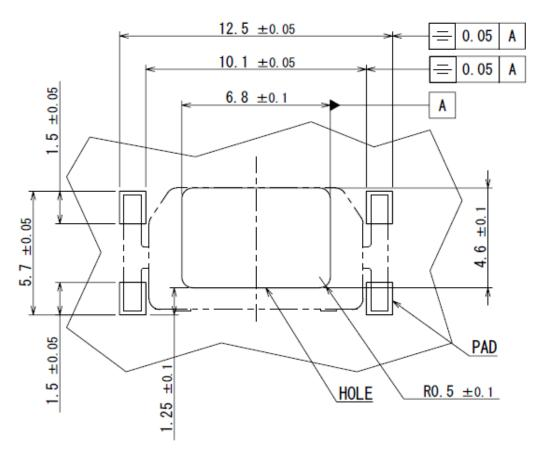
1

符号 NO. CONTACT-R

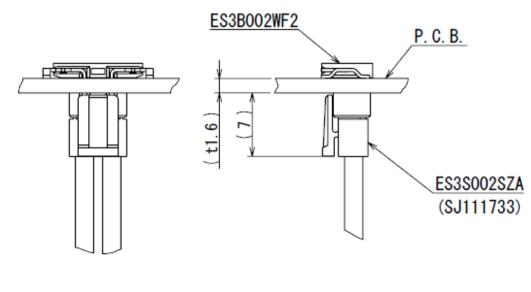
CONTACT-L

名 称 DESCRIPTION 備 考 REMARKS

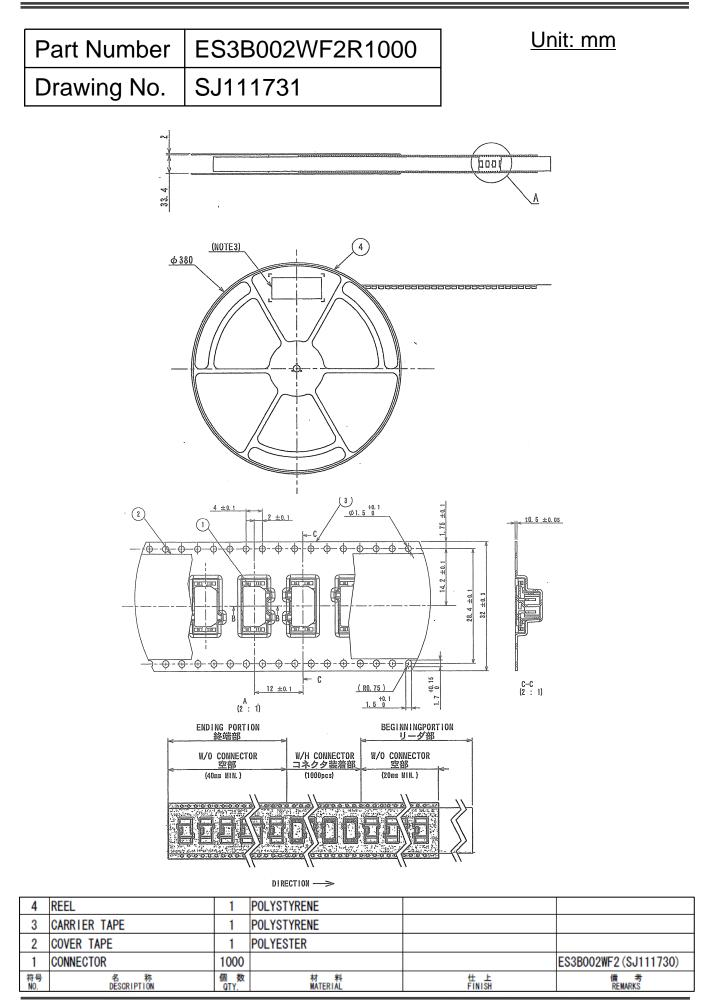




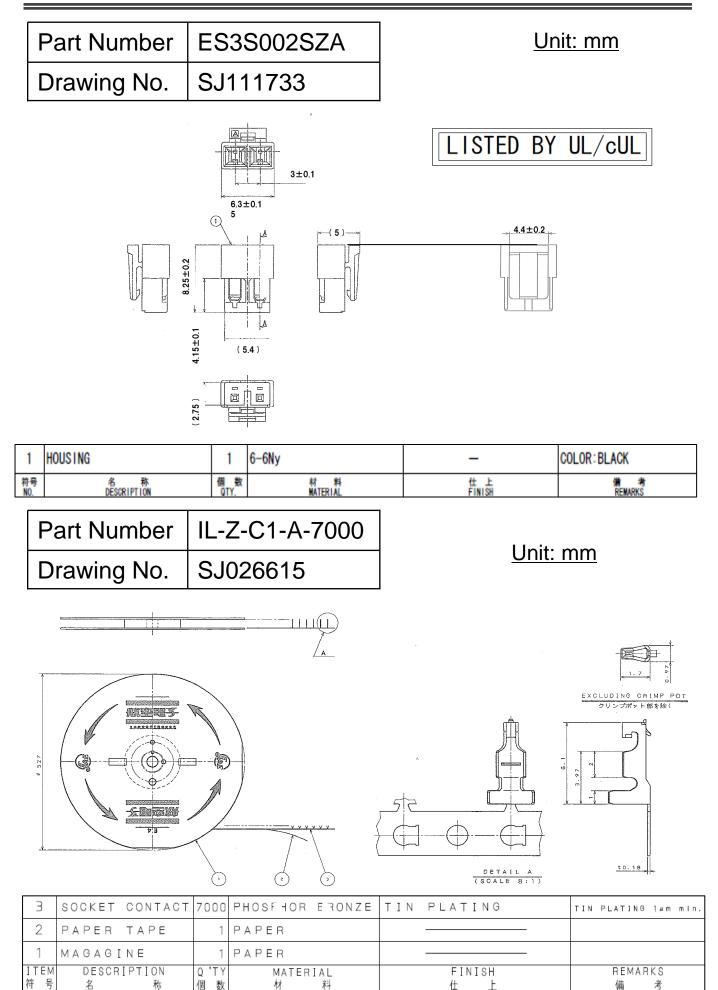
Applicable Board Dimensions (SMT side, for reference)



Drawing When Mated (for reference)



JAE PMK Div. Proprietary. Copyright © 2012, Japan Aviation Electronics Industry, Ltd.



JAE PMK Div. Proprietary. Copyright © 2012, Japan Aviation Electronics Industry, Ltd.

料

材

뭉 符

名

称

数

老

Crimping Tool

Cable Size	Hand Tool	Press	Semi Automatic Applicator
AWG22 to AWG26	CT150-4-ILZ1	CP215-5B	3502-ILZ1-2

Technical Bulletin

Specification	JACS-10804
Instruction Manual	JAHL-10804

Notice: Products shown in this brochure are made for the applications listed below. However, if the above-mentioned products are to be used in aerospace devices, marine cable-connection devices, atomic power control systems, medical equipment for life-support systems, or any other specific application requiring extremely high reliability, please contact JAE for further information.
Recommended applications: Computers, Office machines, Measuring devices, Telecommunication devices (Terminals, Mobile devices), AV devices, Household applications, FA devices, etc.

Japan Aviation Electronics Industry, Limited

Product Marketing Division Aobadai Building, 3-1-19, Aobadai, Meguro-ku, Tokyo 153-8539 Phone: +81-3-3780-2787 FAX: +81-3-3780-2946

* The specifications in this brochure are subject to change without notice. Please contact JAE for information.